Driehaus Global Fund

% Month-End Performance (as of 3/31/24)

			Annualized				
	MTH	YTD	1 Year	3 Year	5 Year	10 Year	Inception ¹
Driehaus Global Fund	3.89	14.09	28.90	3.32	9.74		9.05
MSCI ACWI Index (ND) ²	3.14	8.20	23.22	6.96	10.92		10.32

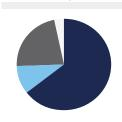
% Quarter-End Performance (as of 3/31/24)

			Annualized				
	QTR	YTD	1 Year	3 Year	5 Year	10 Year	Inception ¹
Driehaus Global Fund	14.09	14.09	28.90	3.32	9.74		9.05
MSCI ACWI Index (ND) ²	8.20	8.20	23.22	6.96	10.92		10.32

Region Allocation (%)

Region	% of Fund
Americas	64.5
Europe	22.1
Emerging Markets	10.1
Asia	3.2

DMAGX



Sources: Driehaus Capital Management LLC, Factset Research Systems, Inc., eVestment Alliance Data as of 3/31/24.

The performance data shown represents past performance and does not guarantee future results. Current performance may be lower or higher than the performance data quoted. Principal value and investment returns will fluctuate so that investors' shares, when redeemed, may be worth more or less than their original cost. Performance data represents the rate that an investor would have earned (or lost), during the given month, on an investment in the Fund (assuming reinvestment of all dividends and distributions). Average annual total return reflects annualized change. Since Fund performance is subject to change after the month-end, please call (800) 560-6111 or visit www. driehaus.com for more current performance information.

Inception Date: 4/10/2017. Effective April 30, 2023, the Fund changed its investment strategy from an emerging markets opportunities long-short strategy to a global core equity strategy. In connection with the change in investment strategy, the Fund changed its name from Driehaus Emerging Markets Opportunities Fund to Driehaus Global Fund. Performance information for the period prior to April 30, 2023 reflects different investment strategies than the current investment strategy. Also effective April 30, 2023, the MSCI ACWI Index-Net replaced the MSCI Emerging Market Index-Net as the Fund's primary benchmark in connection with the change in the Fund's investment strategy. The Morgan Stanley Capital International All Country World Index (MSCI ACWI Index) is a market-cap-weighted global equity index that tracks emerging and developed markets. Data is in US Dollars. The net dividend (ND) index is calculated with net dividend reinvest-ment. Represents the Annual Fund Operating Expenses as disclosed in the current prospectus dated April 30, 2023. It is important to understand that a decline in the Fund's average net assets due to unprecedented market volatility or other factors could cause the Fund's expense ratio for the current fiscal year to be higher than the expense information presented. A shareholder may be required to pay a commission to their financial intermediary. Driehaus Capital Management LLC, the Fund's investment adviser (the "Adviser"), has entered into a contractual agreement to cap the Fund's current ordinary annual operating expenses (excluding interest, taxes, brokerage commissions, other investment-related expenses not incurred in the ordinary course of the Fund's business), resulting in the current net expenses not incurred in the ordinary course of the Fund's business), resulting in the current net expenses ratio of 0.76% until the earlier of the termination of the investment advisory agreement, by the Board of Trustees or the Fund's shareholders, or April 30, 2024. Pursuant to the agreement,

Ticker

DMAGX

Key Features

- Benchmark aware, not benchmark constrained
- Opportunistic investment approach
- High active share

Facts

Inception Date ¹	4/10/17
Fund Assets Under Management	\$58M
Firm Assets Under Management	\$17.3B
Investment Style	Core Equity

Annual Operating Expenses³

Gross Expenses	1.12%
Net Expenses	0.76%

Market Cap Breakout

	DMAGX	BENCHMARK
< \$5 billion	1.6	0.9
\$5 - \$15 billion	6.4	8.1
> \$15 billion	92.0	90.9

Portfolio Management

Richard Thies, Lead Portfolio Manager *Tenure with firm: 12 years*

Howie Schwab, Portfolio Manager *Tenure with firm: 22 years*

Dan Burr, CFA, Portfolio Manager *Tenure with firm: 10 years*

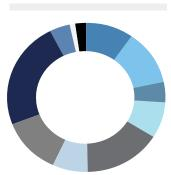
Tom Ansen-Wilson, CFA, Assistant Portfolio Manager *Tenure with firm:* 9 years

Driehaus Global Fund / DMAGX

Sector Weights (%)

	DMAGX	Benchmark
Communication Services	9.9	7.6
Consumer Discretionary	11.9	10.9
Consumer Staples	4.6	6.4
Energy	7.8	4.5
Financials	15.6	16.1
Health Care	7.3	11.1
Industrials	12.3	10.8
Information Technology	23.2	23.7
Materials	4.2	4.2
Real Estate	1.1	2.2
Utilities	0.0	0.0
Cash	2.2	0.0





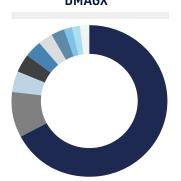
Benchmark



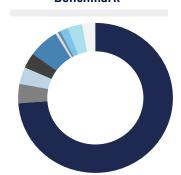
Top 10 Country Weights (%)

Country	DMAGX	Benchmark
United States	59.1	62.2
United Kingdom	8.5	3.5
Canada	4.0	2.9
France	3.3	2.8
Japan	3.2	5.5
Mexico	2.8	0.4
Italy	2.3	0.5
Netherlands	1.6	1.3
Switzerland	1.5	2.6
China	1.5	2.3

DMAGX



Benchmark



Sources: Driehaus Capital Management LLC, Factset Research Systems, Inc., eVestment Alliance Data as of 3/31/24.

Driehaus Global Fund / DMAGX

Foreside Financial Services, LLC, Distributor

All investments have risks. The fund invests in foreign securities, including small and mid cap stocks, which may be subject to greater volatility than other investments. During certain periods, the strategy has benefited from unusually strong market conditions. At times, a significant portion of the fund's return may be attributable to investments in initial public offerings (IPOs) or concentrations in certain strong performing sectors, such as technology. Returns from IPOs or sector concentrations may not be repeated or consistently achieved in the future. In addition, participating in IPOs and other investments during favorable market conditions may enhance the performance of a fund with a smaller asset base, and the fund may not experience similar performance results as its assets grow. Investments in overseas markets can pose more risks than U.S. investments. In addition, the fund's returns will fluctuate with changes in stock market conditions, currency values, interest rates, foreign government regulations, and economic and political conditions in countries in which the fund invests. These risks are generally greater when investing in emerging markets. These markets and other risk considerations are discussed in the Fund's prospectus. Please consider the investment objectives, risks, fees and expenses of the Fund carefully prior to investing. The prospectus and summary prospectus contain this and other important information about the Fund. To obtain a copy of the prospectus and/or summary prospectus, please call us at (800) 560-6111 or visit www. driehaus.com. Please read the prospectus carefully before investing.

Copyright MSCI 2024. All Rights Reserved. Without prior written permission of MSCI, this information and any other MSCI intellectual property may only be used for your internal use, may not be repro-duced or redisseminated in any form and may not be used to create any financial instruments or products or any indices. This information is provided on an "as is" basis, and the user of this information assumes the entire risk of any use made of this information. Neither MSCI, each of its affiliates nor any third party involved in or related to the computing, compiling or creating of any MSCI information (collec-tively, the "MSCI Parties") expressly disclaims all warranties (including, without limitation, any warranties of originality, accuracy, completeness, timeliness, non-infringement, merchantability and fitness for a partic-ular purpose) with respect to this information. Without limiting any of the foregoing, in no event shall any MSCI Party have any liability for any direct, indirect, special, incidental, punitive, consequential (including, without limitation, lost profits) or any other damages relating to any use of this information.

TERMS: Active share represents the share of portfolio holdings that differ from the benchmark index holdings.